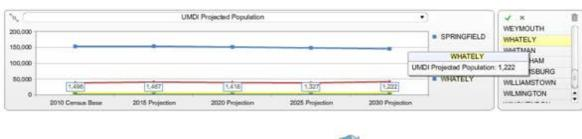
Population Estimates Program: Census 2020 Preparations

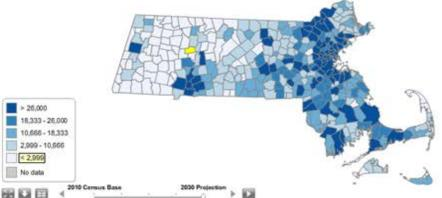
Working to ensure accurate and comprehensive population counts for Massachusetts

October 24, 2018

Susan Strate, Senior Program Manager
Population Estimates Program
Economic and Public Policy Research

Massachusetts Population Projections





Population Projections for Massachusetts Municipalities

By agreement with the Massachusetts
Secretary of The Commonwealth, the UMass
Donahue Institute (UMDI) has produced
population projections for all Massachusetts
municipalities at 5-year intervals to 2030,
using a model developed by Dr. Henry Renski
of UMass Amherst. Detailed projections are
available in this set by sex and 5-year age
group for each city and town, along with a
summary report on population growth in eight
distinct Massachusetts regions. See the full list
of downloads below.

Methods and Assumptions

Advisory Committee

Other Resources

Downloads

- EXCEL City/Town Totals
- EXCEL Age/Sex Details
- PDF: Long-term Population Projections for Massachusetts Regions and Municipalities
- ► PDF Report Section II: State Level Summary
- PDF Report Section III: Long-Term Population Projections: Analysis by Region
- ► PDF Report Section IV:
- Methods and Assumptions
- PDF: UMDI Population Projections Advisory Committee



Population Estimates Program Mission

With support from the Massachusetts Secretary of the Commonwealth, the Population Estimate Program's goal is to ensure that the population estimates and counts produced by the U.S. Census Bureau for Massachusetts geographies are as accurate and comprehensive as possible.

Supporting Accurate Census Estimates

annual survey direct to facilities

annual survey to cities and towns

data requested from MA DPH

Review & Format

U.S. Census
Bureau's Annual
Population
Estimates

for Massachusetts
Municipalities and
Counties

The 2020 Census is about.....

Sets base for next 10 years

DATA

\$16 billion in Federal Funds to MA in FY'15

MONEY

MA lost 1 seat in 2010

POWER

Pre-Census

2020 Census Count

Post-Census

2017

2018

2019

2020

2021

2022

2023

Count New Cou LUCA **Early Review** GSS-I Revie **GQER** Cons NRFU 2020 **Program** Progr Sur GQ

Count Question Resolution

Pre-Census

2020 Census Count

Post-Census

2017

2018

2019

2020

2021

2022

2023

Count New Cou LUCA **Early Review** SS-I Revie **GQER** Cons NRFU 2020 **Program** Progr Sur GQ

Count Question Resolution

Submit group quarters addresses and locations to Census

Pre-Census

2020 Census Count

Post-Census

2017

2018

2019

2020

2021

2022

2023

Count New Cou UCA **Early Review** GSS-I **GQER** Revie Cons NRFU 020 **Program** Progr Sur GQ

Count Question Resolution

Over 1 million new or corrected coordinates added to Census Master Address File

Pre-Census

2020 Census Count

Post-Census

2017

2018

2019

2020

2021

2022

2023

GQER GSS-I

LUCA
2020

rly
FU

New
Cons
Sur
Revie
Progr

GQ

Count
Review
Program
GQ

Count Question Resolution

Outreach and Support activities; Statewide review and submission with over 100,000 potentially new addresses submitted.

Pre-Census

2020 Census Count

Post-Census

2017

2018

2019

2020

2021

2022

2023

GQER

GSS-I

LUCA 2020 Early Non-Response Follow Up Cou Revie Progr Count Review Program GQ

Count Question Resolution

Geo-spatial analysis; 2,863 blocks recommended to Census for Early NRFU operations.

Pre-Census

2020 Census Count

Post-Census

2017

2018

2019

2020

2021

2022

2023

GQER GSS-I LUCA 2020 Early NRFU Construction Survey Survey GQ

Count Question Resolution

Pre-Census

2020 Census Count

Post-Census

2017

2018

2019

2020

2021

2022

2023

bunt New Count LUCA **Early** view GSS-I **GQER** Review Cons NRFU 2020 gram Program Sur GQ

Count Question Resolution

Last chance pre-Census:

Review MAF

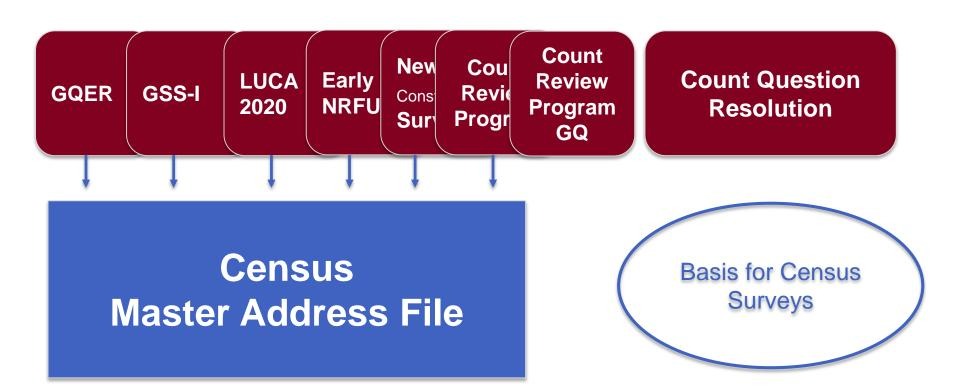
Submit missing addresses

and locations

Pre-Census

2020 Census Count

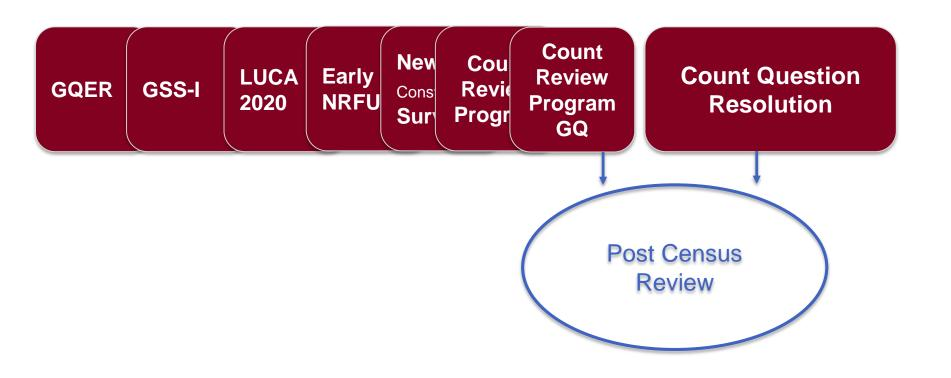
Post-Census



Pre-Census

2020 Census Count

Post-Census

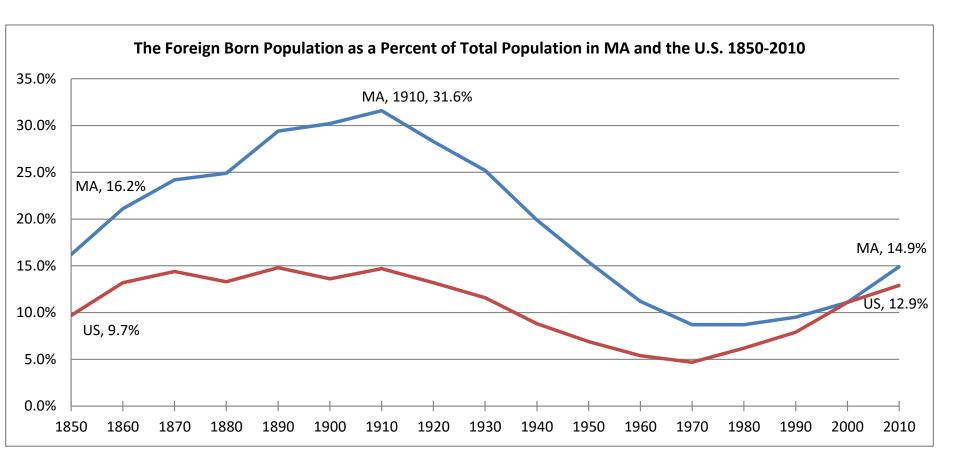


The Foreign Born in Massachusetts

- Compared to other states, Massachusetts ranks 8th in percent of total population that is foreign born, at 16.5% in 2016 according to the American Community Survey. Only seven other states including California, New York, New Jersey, Florida, Nevada, Hawaii, and Texas have larger percentages of foreign born population.
- Among Massachusetts' estimated 1,095,953 foreign born population, approximately 52% are naturalized U.S. citizens.
- Almost 20% of the foreign born population in Massachusetts entered the country after 2010, meaning that, on average, immigrants in Massachusetts are likely newer to the U.S. than those in the seven states with higher percentages of foreign born population (California, New York, Florida, etc.)
- In terms of most recent U.S. entries, Massachusetts ranks 4th in the U.S. after District of Columbia, Hawaii, and Florida for largest percent of residents who reported that their *residence one year ago* was outside of the U.S.

(U.S. Census Bureau American Community Survey ACS 2015 and 2016 1-year data).





16.5% in 2016 ACS 1-Year Data, U.S. Census Bureau

Thank you!

Susan Strate

Senior Program Manager, Population Estimates Program Economic and Public Policy Research

UMass Donahue Institute
100 Venture Way, Suite 9
Hadley, MA 01035
(413) 577-0753
http://www.donahue.umassp.edu
sstrate@donahue.umassp.edu