



An Uneven Path

Student Achievement in Boston Public Schools, 2007-2017

February 26, 2019

About the Authors

Bellwether Education Partners is a national nonprofit focused on dramatically changing education and life outcomes for underserved children. We do this by helping education organizations accelerate their impact and by working to improve policy and practice.



Bonnie O'Keefe, Associate Partner, Policy and Evaluation Bonnie. OKeefe@bellwethereducation.org



Melissa Steel King, Associate Partner, Policy and Evaluation Melissa.King@bellwethereducation.org



Chad Aldeman, Senior Associate Partner, Policy and Evaluation Chad.Aldeman@bellwethereducation.org



Where has Boston Public Schools been in the past decade, and where should it go next?

Boston Public Schools (BPS) is searching for its fifth superintendent in ten years.

This **time of transition** is an optimal point to take stock and reflect.

Key Questions in Our Research

- 1. How has BPS progressed in the past decade, across a variety of outcomes?
- 2. How does BPS' progress and performance compare with other urban districts?
- 3. What policies or practices may have contributed to BPS' performance?
- 4. What can local leaders and stakeholders take away from these results?



By bringing together multiple data sources and viewpoints, a clearer picture of BPS' strengths and challenges emerged

Data

National: National Assessment of Educational Progress (NAEP), Stanford Educational Data Archive (SEDA)

Local and state: MCAS, enrollment trends, college readiness metrics, pre-K access, and graduation rates

Research

BPS' **strategic plan** and other public reports

Recent **prior research** on BPS' outcomes and policies

Interviews

Stakeholder interviews with BPS central office staff, principals, educators, community advocates, teacher advocates, funders, and others

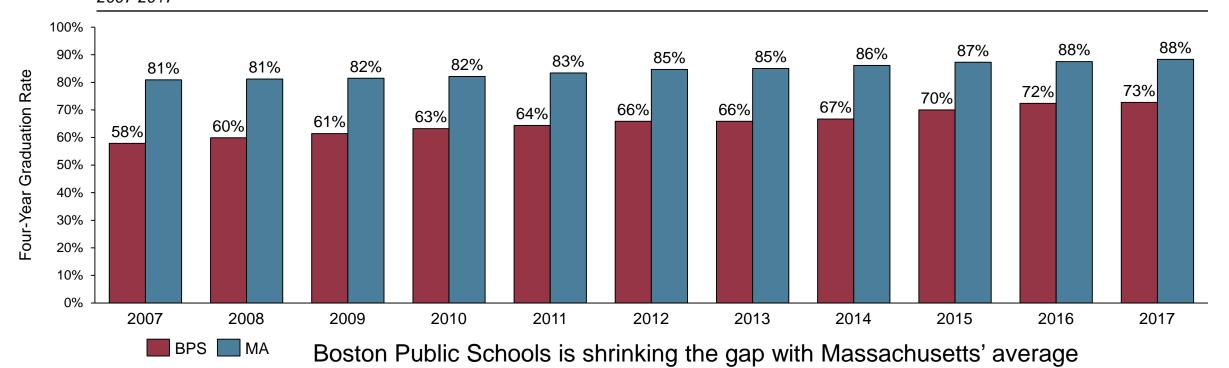
These various data sources allow for a fuller picture of Boston Public Schools' recent progress, challenges, and context.



BPS has increased access to educational opportunities in meaningful ways

BPS has seen growth in important metrics, including graduation rates, AP enrollment, SAT performance, and pre-K access.

Boston Public Schools and Massachusetts average graduation rates 2007-2017

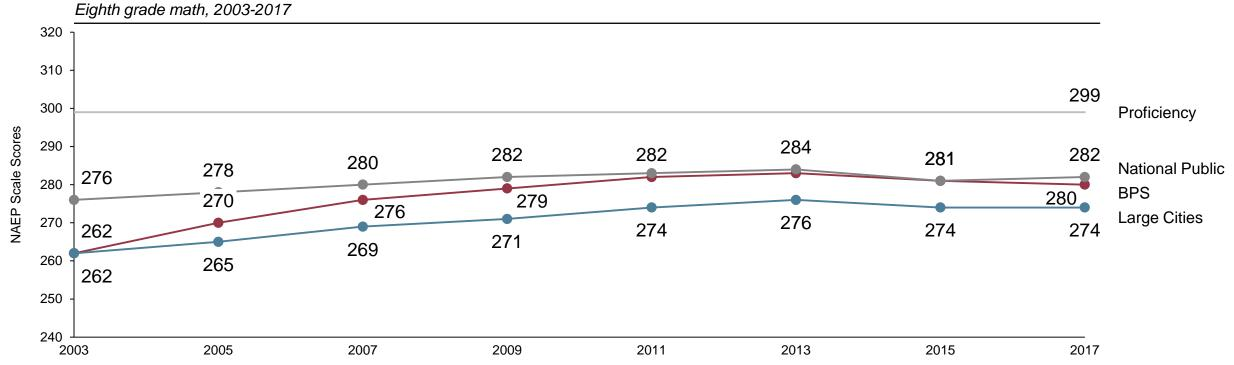




And compared to other cities, Boston's performance is generally stronger

BPS' test scores, graduation rates, and other performance metrics are generally higher on average than other large, urban districts

NAEP average scale scores, Boston vs. large cities



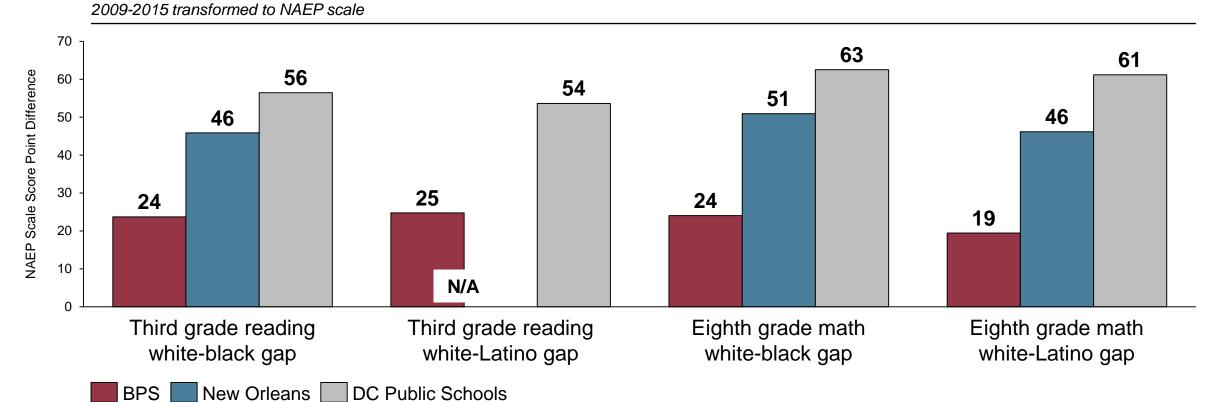
BPS generally does better on NAEP than the average large city, but worse than the national average

Source: NAEP NCES EDUCATION PARTNERS

Boston's racial-ethnic achievement gaps are smaller than those in other similarsized urban districts

Boston has comparatively smaller achievement gaps, and its annual growth is in the 70th percentile of districts nationwide

Selected urban district score gaps based on state test results



Source: Stanford Educational Data Archive (SEDA)

Analysis: Bellwether Education Partners

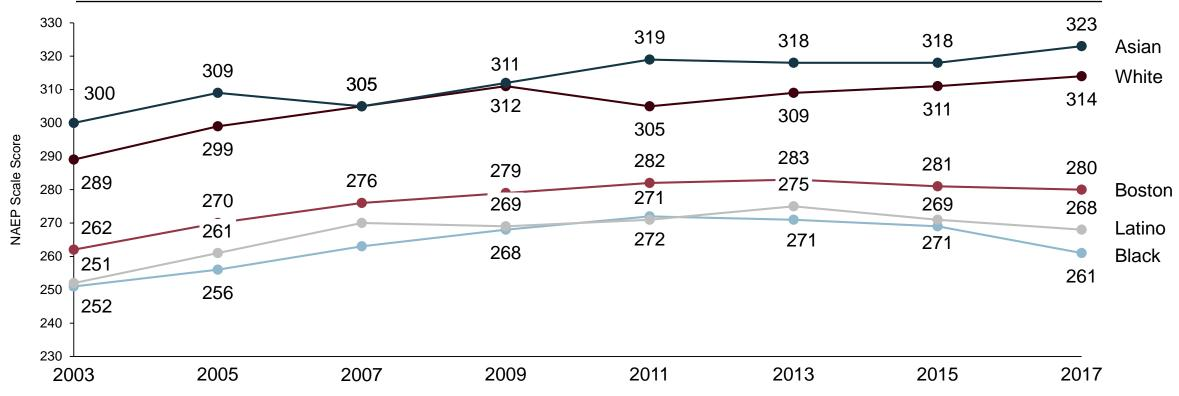


But these relative strengths do not serve all students equally, especially black and Latino students

Regardless of relative strength, according to some metrics achievement gaps have grown in Boston

NAEP scale scores by race/ethnicity

Eighth grade math, 2003-2017



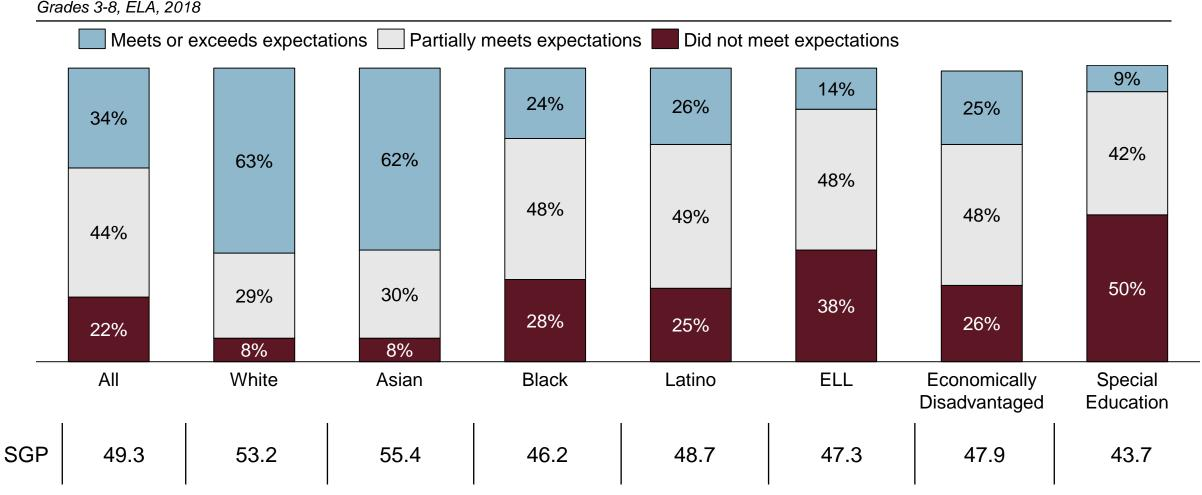
Since 2013, math scores for black and Latino eighth grade students have declined, while scores for white and Asian students have increased.

MCAS scores show wide gaps across groups, and suggest lower scoring groups are not on a trajectory to catch up

The student groups most in need of rapid improvement have the lowest average student growth percentiles (SGP)

BPS MCAS performance

Grades 3-8, ELA, 2018



These trends in student outcomes take place against a challenging backdrop

Enrollment

BPS enrollment has fallen by ~3,700 since 2007

Facilities

Many BPS facilities are aging and in need of significant repair or modernization

Segregation

Racial/ethnic and economic segregation among BPS schools is getting worse instead of better

Community

Interviewees perceive low community trust in BPS, and a sense that the district lacks a clear strategy, vision, and set of priorities



Some reforms and improvements were particular bright spots in interviews, even if there is more to be done

Human capital

Teacher hiring processes look radically different today

- Accelerated timelines
- Mutual consent
- Reduced weight of seniority

Pre-K

Pre-K access and quality are progressing

- Nationally recognized for attention to instructional quality and curricula
- Attention to access in underserved neighborhoods

Partnerships

External partnerships/collaborations have opened doors

- BPS Arts Expansion
- Lynch Leadership Academy principal trainings
- Success Boston



But other high-profile controversies or dropped initiatives have created skepticism around improvement

- Effort to shift **school start times** in response to transportation costs and research on student sleep was dropped after significant public pushback
- Movement towards a unified enrollment system is on hold
- BPS' stance towards school autonomy vs. district-led change has seemed inconsistent and unclear over the past decade
- Interviewees worried that initiatives they supported would be shelved after leadership transitions



BPS' challenges are not entirely unique, but they are urgent

- Boston's primary challenge is not the average performance of its schools, but the inequitable opportunities and outcomes across them
- Whereas some peer cities cities have pursued bold reform visions, change in Boston has been more incremental
- Stakeholders had difficulty articulating where Boston's future progress will come from
- The status quo will not support a strong future for the city of Boston and its citizens the student groups struggling the most make up the majority of BPS students



Recommendations for BPS' next leader and the Boston community

Articulate a clear theory of action and drive implementation

On issues like school autonomy, curriculum, and instructional strategies, BPS has tried to do
everything at once, creating confusion

Make tough choices to advance equity

 Equity does not mean everyone gets the same thing – and reallocating resources and attention to the students and schools who most need them is unlikely to be politically popular

Double down on areas of strength

 Bright spots like early childhood education, human capital reforms, and strong partnerships give BPS a foundation upon which to build

